12 BOND ENTRY DOOR - SELDC PRESENTATION

REPLACE THE EXISTING FRONT DOOR, SIDE LIGHTS, TRANSOM AND VESTIBULE PANELING WITH CUSTOM NEW 6 PANEL WOOD DOOR, TRANSOM, SIDELIGHTS AND VESTIBULE PANELING.

12 BOND EXISTING ENTRY DOOR

ENTRY DOOR ————

EXISTING ENTRY DOOR, TRANSOM, SIDELIGHTS, EXTERIOR VESTIBULE PANELING

116 St. Botolph St. Boston MA 02115


revisions:

. DATE REVISION DESCRIPTION


REMOVE & REPLACE EXST. ENTRY DOOR, SIDELICHETS DOOR, SIDELICHETS ADONG & EXT. VESTIBULE PANELING

THE EXISTING ENTRY DOOR DOES NOT FUNCTION PROPERLY AND THE TRANSOM IS CROOKED. THE DOOR, TRANSOM, AND SIDELIGHTS HAVE NO ALIGNMENT WITH THE EXTERIOR VESTIBULE PANELING, AND THE DOOR IS NOT CENTERED IN THE VESTIBULE OPENING.

EVISTING SOUTH ELEVATION - SELDC 2



12 BOND FACADE - 1972

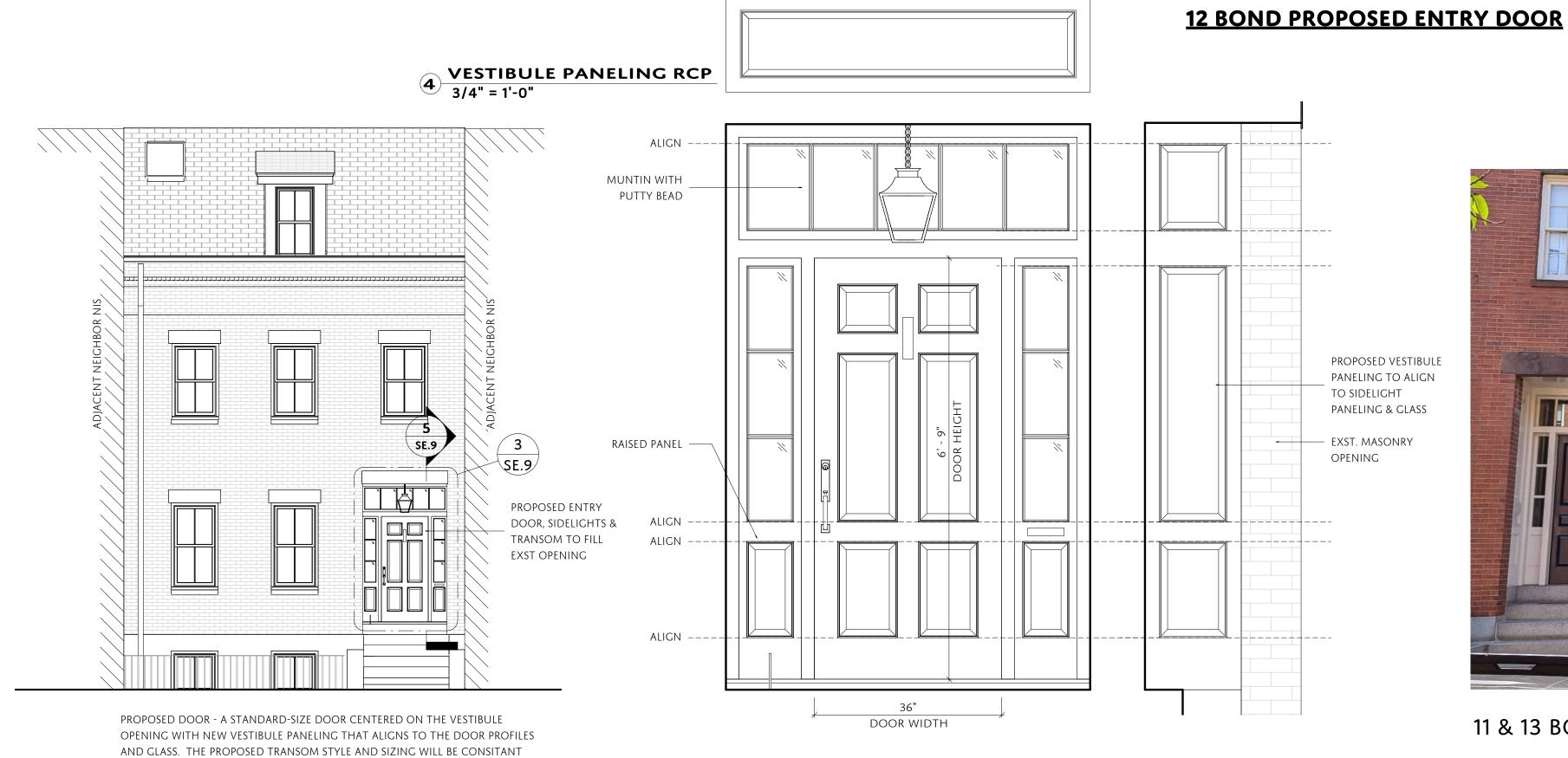


12 BOND STREET VIEW - 2024



12 BOND ENTRY DOOR - 2024

1 EXISTING SOUTH ELEVATION - SELDC 2 3/16" = 1'-0"





11 & 13 BOND STREET VIEW - 2024



14 BOND ENTRY DOOR - 2024

12 BOND ENTRY Door

12 BOND STREET, BOSTON, MA 02118

OWNER:

DAN & DEBBIE BRENNAN

HASE:

SELDC SUBMISSION

DRAWING TITLE:

EXISTING &
PROPOSED ENTRY
DOOR

SCALE: AS INDICATED

SHEET DATE: 06/27/24 SET DATE: 06/17/24 SHEET NUMBER:

SE.9

PROPOSED SOUTH ELEVATION - SELDC 2

3/16" = 1'-0"

WITH THE PHOTOGRAPHS TAKEN OF 12 BOND IN 1972. THIS TRANSOM AND SIDELIGHT STYLE ARE ALSO CONSISTANT WITH OTHER HOUSES ON BOND STREET,

SPECIFICALLY 11,13,14 BOND.

3 PROPOSED ENTRY DOOR
3/4" = 1'-0"

PROPOSED VESTIBULE PANELING3/4" = 1'-0"

6/27/2024 4:23:43 PM