## WINDOWS AND DOORS REPLACEMENT

- Set up flooring and furniture protection inside the Unit 3B as needed.
- Remove and replace 3 windows and 2 double doors, matching the building's original aesthetics.
- Remove and replace window trims and casings.
- Adjust the frames as needed.
- Prepare and paint window trims and doors to match original color.

Order Number: 185 Customer: Lighthouse Realty Project Name: 42 Mount Vernon St unit 3B Quote Number: 17990580 Attributes Line# Location: 10 Living Room Ext'd Price Item Price Qty Pella® Reserve, , Traditional Double Inswing Door, Pella® Reserve, Sash Set, 55.5 X \$8,434.69 \$8,434.69 106 1: Non-Standard SizeNon-Standard Size Active / Passive Double Inswing Door Frame Size: 55 1/2 X 88 1/2 General Information: Standard, Wood, Pine, 6 9/16", 6 9/16", Standard Sill, Black Finish Sill, Black Composite Threshold PK# Exterior Color / Finish: Primed 2164 Interior Color / Finish: Primed Interior Sash / Panel: Putty Glaze, Ogee, Standard Viewed From Exterior Glass: Insulated Dual Tempered Low-E NaturalSun+ Low-E Insulating Glass Argon Non High Altitude Hardware Options: Standard, Satin Brass, Order Handle Set, Multipoint Lock, No Integrated Sensor Screen: No Screen Performance Information: U-Factor 0.26, SHGC 0.26, VLT 0.31, CPD PEL-N-215-08512-00001, Performance Class LC, PG 55, Calculated Positive DP Rating 55, Calculated Negative DP Rating 55, Year Rated 11 Grille: ILT, No Custom Grille, 1 1/4", Traditional (1W2H / 1W2H), Putty Glaze, Ogee 2: Non-Standard SizeNon-Standard Size Fixed Sash Set Frame Size: 55 1/2 X 17 1/2 General Information: Standard, Wood, Pine, 4 3/8", 4 3/16" Exterior Color / Finish: Primed Interior Color / Finish: Primed Interior Sash / Panel: Putty Glaze, Ogee, Standard Glass: Insulated Dual Low-E NaturalSun+ Low-E Insulating Glass Argon Non High Altitude Performance Information: U-Factor 0.23, SHGC 0.50, VLT 0.61, CPD PEL-N-41-45348-00001, Performance Class LC, PG 50, Calculated Positive DP Rating 50, Calculated Negative DP Rating 50, Year Rated 11

Horizontal Mull 1: FactoryMull, Standard Joining Mullion, Frame To Frame Width- 0", Mull Design Pressure- 20

Wrapping Information: No Exterior Trim, 6 9/16", 6 9/16", Factory Applied, Pella Recommended Clearance, Perimeter Length = 323".

Grille: No Grille.

Customer: Lighthouse Realty

Project Name: 42 Mount Vernon St unit 3B

Order Number: 185

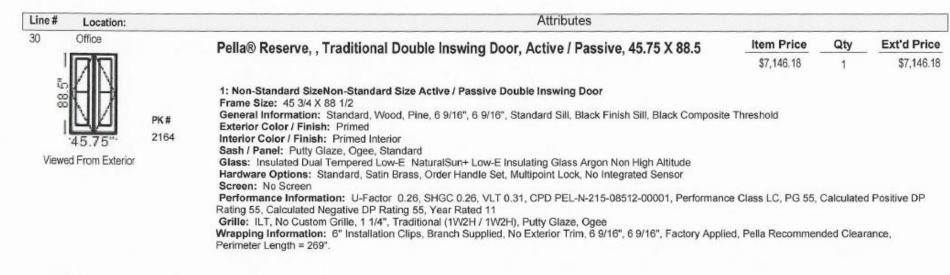
Quote Number: 17990580

Line#	Living Room	Attributes							
20			Pella® Reserve, , Traditional Double Hung, 28.25 X 87.75	Item Price	Qty	Ext'd Price			
t			Tolide Reserve, , Traditional Bodisic Hally, 20:25 X 97.70	\$1,860.14	2	\$3,720.28			
		PK#	1: Non-Standard SizeNon-Standard Size Double Hung, Equal Frame Size: 28 1/4 X 87 3/4  General Information: Standard, Luxury, Wood, Pine, 4 3/8", 4 3/16"  Exterior Color / Finish: Primed, Primed Wood						
		2164	Interior Color / Finish: Primed Interior						
Viewed From Exterior			Sash / Panel: Putty Glaze, Ogee, Standard, No Sash Lugs Glass: Insulated Dual Low-E NaturalSun+ Low-E Insulating Glass Argon Non High Altitude Hardware Options: Spoon-Style Lock, Satin Brass, No Window Opening Control Device, No Limited Opening Hardware, Order Sash Lift, No Integrated Sensor Screen: Half Screen, Standard EnduraClad, Black, Premium, InView™ Performance Information: U-Factor 0.25, SHGC 0.48, VLT 0.59, CPD PFL-N-234-01781-00001, Performance Class CW, PG 30, Calculated Positive DP Rating 30, Calculated Negative DP Rating 30, Year Rated 08 11, Clear Opening Width 24.875, Clear Opening Height 39.437, Clear Opening Area 6.812468, Egress Meets Typical 5.7 sqft (E) (United States Only) Grille: No Grille, Wrapping Information: No Exterior Trim, 4 3/16", 4 3/8", Factory Applied, User Defined Rough Opening Clearance, 7/8", 3/8", 3/8", 1", Perimeter Length = 232".						

Rough Opening: 29" X 89.625"

2 PC Cedar Subsill 118 - 1-1/8 2-Piece Cedar Subsill & sill nose applied

Qty 3



Customer: Lighthouse Realty Project Name: 42 Mount Vernon St unit 3B Order Number: 185 Quote Number: 17990580


Line#	Location:	Attributes					
40	Bedroom	Pella® Reserve, , Traditional Double Hung, 43.5 X 87.75	Item Price	Qty	Ext'd Price		
1	a	, chao nooding, madadaa boaba hang, 40.0 % on o	\$2,214.41	1	\$2,214.4		
	Î PK# 43.5 · 2164 From Exterior	1: Non-Standard SizeNon-Standard Size Double Hung, Equal Frame Size: 43 1/2 X 87 3/4 General Information: Standard, Luxury, Wood, Pine, 4 3/8", 4 3/16" Exterior Color / Finish: Primed, Primed Wood Interior Color / Finish: Primed Interior Sash / Panel: Putty Glaze, Ogee, Standard, No Sash Lugs Glass: Insulated Dual Low-E NaturalSun+ Low-E Insulating Glass Argon Non High Altitude Hardware Options: Spoon-Style Lock, Satin Brass, No Window Opening Control Device, No Limited Options Sensor Screen: Half Screen, Standard EnduraClad, Black, Premium, InView™ Performance Information: U-Factor 0.25, SHGC 0.47, VLT 0.58, CPD PEL-N-234-01789-00001, Perfor Rating 30, Calculated Negative DP Rating 30, Year Rated 08 11, Clear Opening Width 40.125, Clear Open Egress Meets Typical 5.7 sqft (E) (United States Only) Grille: No Grille, Wrapping Information: No Exterior Trim, 4 3/16", 4 3/8", Factory Applied, User Defined Rough Opening 263".	mance Class CW, PG 30 ning Height 39,437, Clear	. Calculate Opening A	ed Positive DP vrea 10.98896,		







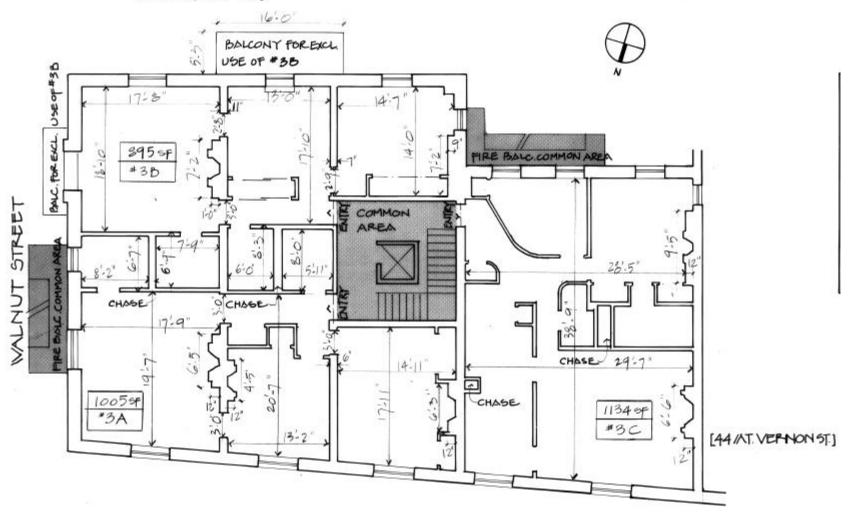








## [ I CHESTNUT ST.]



INT. VERNON STREET