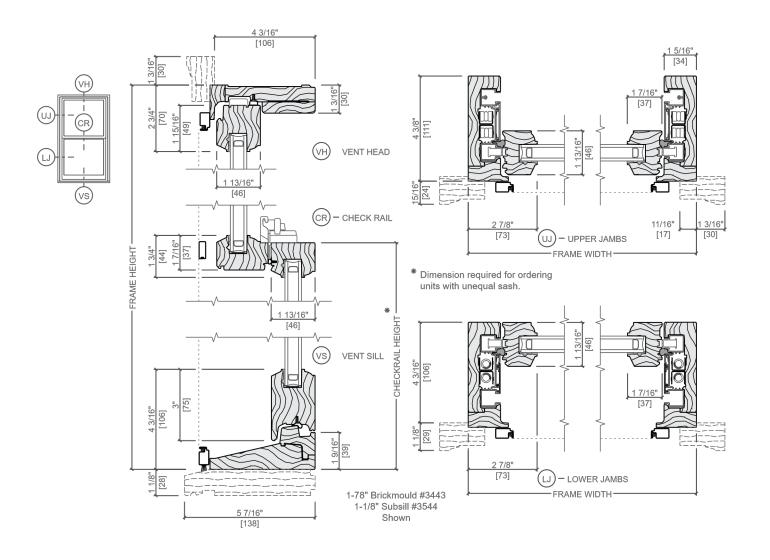


Pella Boston Windows and Doors 45 Fondi Rd. Haverhill, MA 01832

5 Dartmouth Place Boston, MA


Pella[®] Reserve[™] Traditional Hung Window

Unit Sections - Wood Exterior Putty Glaze Exterior Profile



OPTIONAL 1-1/8" SUBSILL

OPTIONAL 1-7/8" SUBSILL






Printed on 12/29/2023


Office Order Copy Page 4 of







Printed on 12/29/2023





	Deliver To Address	
Customer Information		
Hediger Homes 4 Dartmouth Pl		
BOSTON, MA 02116-6106 Contact N	lame:	
Primary Phone: (617) 4702303 Mob	ile Phone:	
Fax Number:		
E-Mail: carl@hedigerhomes.com		
Great Plains #:1005274097		
Customer ID: 17268571		
Customer Number: 1009200646		
Customer Account: 1005274097		Install Duration:

Delivery Notes: 617 470 2303

Carl Hedigar

Boston

Lot # Address: 5 Dartmouth PI

Boston, MA 02116-6106 **County: Owner Name:** Hediger Homes

Owner Phone: (617) 4702303 Order Information Sales Rep Name:Biron, Emile Business Segment: Trade Market Segment:Single Family Remodel Order Type: Non-Installed Sales Effective Discount: 52.323%

Commission Split:Biron, Emile - 100%

Payment Terms:Deposit/C.O.D. Event #: Order Verifier Name: Scheduled Install Start Date: Install Crew: Cust Delivery Date: 7/19/2023

Printed on 12/29/2023

Quoted Date:9/21/2022 Contract Date:4/3/2023 Booked Date:04/27/2023 Earliest LRD:6/12/2023

Tax Code: MA TAX 6.25 Tax Exempt #: Customer PO #:

Order Verification Date: Scheduled Install End Date:

Printed on 12/29/2023

Customer: Hediger Homes



Frame Perimeter (inches): 176 Assembly Type: Branch Finished Last Revision Date:

Customer: Hed	ger Homes			Quote Description: Pella Reserve - Wood Exterior	Order Number: 185EB25
Outside View	Line #	Quote Qty	PO Qty	Description	
	1	1		Pella® Reserve, Traditional, Double Hung, 19.5 X 52.25	
	Rough Op 20 Frame Siz Final Wall Frame Per 144 Asser	.25" X 54.125" e: 19.5" X 52.2	25" s): Inch	1: Traditional, Non-Standard SizeNon-Standard Size Double Equal Frame Size: 19 1/2 X 52 1/4 General Information: Standard, Luxury, Wood, Pine, 4 3/8", 4 3/16 Exterior Color / Finish: Primed, Primed Wood Interior Color / Finish: Prefinished White Paint Interior Sash / Panel: Putty Glaze, Ogee, Standard, No Sash Lugs Glass: Insulated Dual Low-E Advanced Low-E Insulating Glass Argon Non High Altitude Hardware Options: Spoon-Style Lock, Matte Black, No Window Op Control Device, No Limited Opening Hardware, No Sash Lift, No Integrated Sensor Screen: Half Screen, Standard EnduraClad, Black, Standard, InView TM Performance Information: U-Factor 0.28, SHGC 0.28, VLT 0.53, CF PEL-N-234-01141-00001, Performance Class CW, PG 45, Calculated Positive DP Rating 45, Calculated Negative DP Rating 45, Year Rated 08 Clear Opening Width 16.125, Clear Opening Height 21.687, Clear Opening Area 2.428492, Egress Does not meet typical United States egress, but may comply with local code requirements Grille: No Grille, Wrapping Information: 6" Installation Clips, Branch Supplied, No Exterior Trim, 4 3/16", 4 3/8", Factory Applied, User Defined Rough Opening Clearance, 1", 3/8", 3/8", 7/8", Perimeter Length = 144".	ening D
			* *	PC Cedar Subsill 178 - 1-7/8 2-Piece Cedar Subsill Qty	
				2 & sill nose applied	
			* *	CUSTOM WDW - Interior/Exterior Custom Paint Qty 1 Window Per Unit	
Outside View	Line #	Quote Qty	PO Qty		

Printed on 12/29/2023

Page 12 of

Customer: Hediger Homes Pella® Reserve, Traditional, Double Hung, 35.5 X 52.25

1: Traditional, Non-Standard SizeNon-Standard Size Double Hung, Equal Frame Size: 35 1/2 X 52 1/4

General Information: Standard, Luxury, Wood, Pine, 4 3/8", 4 3/16"

Exterior Color / Finish: Primed, Primed Wood Interior Color / Finish: Prefinished White Paint Interior Quote Description: Pella Reserve - Wood Exterior Sash / Panel: Putty Glaze, Ogee, Standard, No Sash Lugs Order Number: 185EB2527

Glass: Insulated Dual Low-E Advanced Low-E Insulating Glass Argon Non

High Altitude

Hardware Options: Spoon-Style Lock, Matte Black, No Window Opening

Control Device, No Limited Opening Hardware, No Sash Lift, No Integrated

Sensor

Screen: Half Screen, Standard EnduraClad, Black, Standard, InView™

Performance Information: U-Factor 0.29, SHGC 0.25, VLT 0.47, CPD

Performance Information: U-Factor 0.29, SHGC 0.25, VLT 0.47, CPD

PEL-N-234-01143-00001, Performance Class CW, PG 45, Calculated

Positive DP Rating 45, Calculated Negative DP Rating 45, Year Rated 08|11,

Clear Opening Width 32.125, Clear Opening Height 21.687, Clear Opening Area 4.838159, Egress Does not meet typical United States egress, but may comply with local code requirements

Grille: ILT, No Custom Grille, 7/8", Traditional (2W1H / 2W1H), Putty Glaze,

Ogee

Wrapping Information: 6" Installation Clips, Branch Supplied, No Exterior Trim, 4 3/16", 4 3/8", Factory Applied, User Defined Rough Opening Clearance, 1", 3/8", 3/8", 7/8", Perimeter Length = 176".

** * 2 PC Cedar Subsill 178 - 1-7/8 2-Piece Cedar Subsill Qty 3 & sill nose applied

** * CUSTOM WDW - Interior/Exterior Custom Paint Qty 1

Customer: Hediger Homes

Quote Description: Pella Reserve - Wood Exterior

Order Number: 185EB2527

Outside View	Line #	Quote Qty	PO Qty	Description	
Outside View	Line # Quote Qty 20 1 1 Location: Unit 2 - Upper-Bay Rough Opening: 20.25" X 54.125" Frame Size: 19.5" X 52.25" Final Wall Depth: Frame Perimeter (inches): 144 Assembly Type: Branch Finished Last Revision Date:		Pella® Reserve, Trad 1: Traditional, Non- Double Hung, Equal Frame Size: 19 1/2 General Informatic 3/8", 4 3/16" Exterior Color / Fin Interior Color / Fin Sash / Panel: Putty Glass: Insulated Dua Glass Argon Non High	itional, Double Hung, 19.5 X 52.25 Standard SizeNon-Standard Size X 52 1/4 on: Standard, Luxury, Wood, Pine, 4 hish: Primed, Primed Wood ish: Prefinished White Paint Interior Glaze, Ogee, Standard, No Sash Lugs II Low-E Advanced Low-E Insulating	
			Window Opening Control Device, No Lin No Integrated Sensor Screen: Half Screen, InView™ Performance Infor VLT 0.53, CPD	nited Opening Hardware, No Sash Lift, Standard EnduraClad, Black, Standard, mation: U-Factor 0.28, SHGC 0.28, D1, Performance Class CW, PG 45,	
			Positive DP Rating 45, Rated 08 11, Clear Opening Width 1 Clear Opening Area 2.4	Calculated Negative DP Rating 45, Year 16.125, Clear Opening Height 21.687, 428492, Egress Does not meet typical out may comply with local code	
Duinsteal an 44			~	Mine Order Com.	

Quote Description: Pella Reserve - Wood Exterior

Grille: No Grille,

Wrapping Information: 6" Installation Clips, Branch Supplied, No Exterior Trim, 4 3/16", 4 3/8", Factory Applied, User Defined Rough Opening Clearance, 1", 3/8", 3/8", 7/8", Perimeter Length = 144".

* * * 2 PC Cedar Subsill 178 - 1-7/8 2-Piece Cedar Subsill Qty 2 & sill nose applied * * * CUSTOM WDW - Interior/Exterior Custom Paint Qty 1

Window Per Unit

30 1 1

0 0 19.5* Location: Unit 2 -Lower-Bed

Rough Opening: 20.25" X 70.375" Frame Size: 19.5" X 68.5" Final Wall Depth:

Frame Perimeter (inches): 176 Assembly Type: Branch Finished Last Revision Date: Quote Description: Pella Reserve - Wood Exterior

Order Number: 185EB2527

Outside View	Line #	Quote Qty	PO Qty	Description
] []	1	1		Pella® Reserve, Traditional, Double Hung, 27.5 X 48.5
	Location: Rough Op 28 Frame Siz Final Wall Frame Pe 152 Asser	Unit 2-Upper- k bening: 3.25" X 50.375" ze: 27.5" X 48.5	5" s): Inch	Pella® Reserve, Traditional, Double Hung, 27.5 X 48.5 1: Traditional, Non-Standard SizeNon-Standard Size Double Hung, Equal Frame Size: 27 1/2 X 48 1/2 General Information: Standard, Luxury, Wood, Pine, 4 3/8", 4 3/16" Exterior Color / Finish: Primed, Primed Wood Interior Color / Finish: Prefinished White Paint Interior Sash / Panel: Putty Glaze, Ogee, Standard, No Sash Lugs Glass: Insulated Dual Low-E Advanced Low-E Insulating Glass Argon Non High Altitude Hardware Options: Spoon-Style Lock, Matte Black, No Window Opening Control Device, No Limited Opening Hardware, No Sash Lift, No Integrated Sensor Screen: Half Screen, Standard EnduraClad, Black, Standard, InView™ Performance Information: U-Factor 0.29, SHGC 0.25, VLT 0.47, CPD PEL-N-234-01143-00001, Performance Class CW, PG 45, Calculated Positive DP Rating 45, Calculated Negative DP Rating 45, Year Rated 08 11, Clear Opening Width 24.125, Clear Opening Height 19.812, Clear Opening Midth 24.125, Clear Opening Height 19.812, Clear Opening Area 3.319198, Egress Does not meet typical United States egress, but may comply with local code requirements Grille: ILT, No Custom Grille, 7/8", Traditional (2W1H / 2W1H), Putty Glaze, Ogee Wrapping Information: 6" Installation Clips, Branch Supplied, No Exterior Trim, 4 3/16", 4 3/8", Factory Applied, User Defined Rough Opening Clearance, 1", 3/8", 3/8", 7/8", Perimeter Length = 152".
			* *	CUSTOM WDW - Interior/Exterior Custom Paint Qty 1 Window Per Unit
			* *	PC Cedar Subsill 178 - 1-7/8 2-Piece Cedar Subsill Qty 3 & sill nose applied
Outside View	Line #	Quote Qty	PO Qty	Description

Quote Description: Pella Reserve - Wood Exterior

Glass: Insulated Dual Low-E Advanced Low-E Insulating Glass Argon Non I: Traditional, Non-Standard Size Non-Standard Size Nouble Hung, Equal Frame Size: 19 1/2 X 68 1/2 General Information: Standard, Luxury, Wood, Pine, 4 3/8", 4 3/16" Exterior Color / Finish: Primed, Primed Wood Interior Color / Finish: Primed, Primed Wood Netroir Color / Finish: Prefinished White Paint Interior Performance Information: U-Factor 0.28, SHGC 0.28, VLT 0.53, CPD PEL-N-234-01141-00001, Performance Class CW, PG 45, Calculated Positive DP Rating 45, Calculated Negative DP Rating 45, Year Rated 08/11, Clear Opening Height 29.812, Clear Opening Midth 16.125, Clear Opening Height 29.812, Clear Opening Midth 16.125, Stares Justical Code requirements Grille: No Grille, Wrapping Information: 6" Installation Clips, Branch Suppied, No Exterior Trim, 4 3/16", 4 3/8", 7/8", Perimeter Length = 176". **** CUSTOM WDW - Interior/Exterior Custom Paint Qty 1	Pella® Reserve, Traditional, Double 19.5 X 68.5	e Hung,	Sash / Panel: Putty Glaze, Ogee, Standard, No Sash Lugs
Double Hung, Equal High Altitude Frame Size: 19 1/2 X 68 1/2 Hardware Options: Spoon-Style Lock, Matte Black, No Window Opening General Information: Standard, Luxury, Control Device, No Limited Opening Hardware, No Sash Lift, No Integrated Wood, Pine, 4 3/8", 4 3/16" Sensor Exterior Color / Finish: Pined Wood Screen: Half Screen, Standard EnduraClad, Black, Standard, InView™ Performance Information: U-Factor 0.28, SHGC 0.28, VLT 0.53, CPD PEL-N-234-01141-00001, Performance Class CW, PG 45, Calculated Positive DP Rating 45, Calculated Negative DP Rating 45, Year Rated 08 11, Clear Opening Width 16.125, Clear Opening Height 29.812, Clear Opening Midth 16.125, Clear Opening Height 29.812, Clear Opening Area 3.338323, Egress Does not meet typical United States egress, but may comply with local code requirements Grille: No Grille, Wrapping Information: 6" Installation Clips, Branch Supplied, No Exterior Trim, 4 3/16", 4 3/8", 7/8", Perimeter Length = 176". 1 *** * CUSTOM WDW - Interior/Exterior Custom Paint Qty 1 **** 2 PC Cedar Subsill 178 - 1-7/8 2-Piece Cedar Subsill Qty 2	19.5 × 00.5		Glass: Insulated Dual Low-E Advanced Low-E Insulating Glass Argon Non
General Information: Standard, Luxury, Control Device, No Limited Opening Hardware, No Sash Lift, No Integrated Sexterior Color / Finish: Prefinished White Screen: Half Screen, Standard EnduraClad, Black, Standard, InView TM Paint Interior Screen: Half Screen, Standard EnduraClad, Black, Standard, InView TM Performance Information: U-Factor 0.28, SHGC 0.28, VLT 0.53, CPD PEL-N-234-01141-00001, Performance Class CW, PG 45, Calculated Positive DP Rating 45, Calculated Negative DP Rating 45, Year Rated 08 11, Clear Opening Width 16.125, Clear Opening Height 29.812, Clear Opening Midth 16.125, Clear Opening Height 29.812, Clear Opening Area 3.338323, Egress Does not meet typical United States egress, but may comply with local code requirements Grille, Wrapping Information: 6" Installation Clips, Branch Supplied, No Exterior Trim, 4 3/16", 4 3/8", 7/8", Perimeter Length = 176". *** * CUSTOM WDW - Interior/Exterior Custom Paint Qty 1 *** * 2 PC Coder Subsill 178 - 1-7/8 2-Piece Codar Subsill Qty 2 8 sill nose applied	1: Traditional, Non-Standard SizeNon-Stanc Double Hung, Equal	dard Size	High Altitude
Wood, Pine, 4 3/8", 4 3/16" Exterior Color / Finish: Prefinished White Exterior Color / Finish: Prefinished White Sensor Screen: Half Screen, Standard EnduraClad, Black, Standard, InView™ Performance Information: U-Factor 0.28, SHGC 0.28, VLT 0.53, CPD PEL-N-234-01141-00001, Performance Class CW, PG 45, Calculated Positive DP Rating 45, Calculated Negative DP Rating 45, Year Rated 08 11, Clear Opening Width 16.125, Clear Opening Height 29.812, Clear Opening Area 3.338323, Egress Does not meet typical United States egress, but may comply with local code requirements Grille: No Grille, Wrapping Information: 6" Installation Clips, Branch Supplied, No Exterior Trim, 4 3/16", 4 3/8", Factory Applied, User Defined Rough Opening Clearance, 1", 3/8", 3/8", 7/8", Perimeter Length = 176". **** CUSTOM WDW - Interior/Exterior Custom Paint Qty 1 **** 2 PC Cedar Subsili 178 - 1-7/8 2-Piece Cedar Subsili Qty 2 *** 10 Serier Serier	Frame Size: 19 1/2 X 68 1/2		Hardware Options: Spoon-Style Lock, Matte Black, No Window Opening
Exterior Color / Finish: Primed, Primed Wood Interior Color / Finish: Prefinished White Paint Interior Screen: Half Screen, Standard EnduraClad, Black, Standard, InView™ Performance Information: U-Factor 0.28, SHGC 0.28, VLT 0.53, CPD PEL-N-234-01141-00001, Performance Class CW, PG 45, Calculated Positive DP Rating 45, Calculated Negative DP Rating 45, Year Rated 08 11, Clear Opening Width 16.125, Clear Opening Height 29.812, Clear Opening Area 3.338323, Egress Does not meet typical United States egress, but may comply with local code requirements Grille: No Grille, Wrapping Information: 6" Installation Clips, Branch Supplied, No Exterior Trim, 4 3/16", 4 3/8", Factory Applied, User Defined Rough Opening Clearance, 1", 3/8", 3/8", 7/8", Perimeter Length = 176". *** CUSTOM WDW - Interior/Exterior Custom Paint Qty 1 Window Per Unit *** 2 PC Cedar Subsill 178 - 1-7/8 2-Piece Cedar Subsill Qty 2 & sill nose applied	General Information: Standard, L Wood, Pine, 4 3/8", 4 3/16"	uxury,	Control Device, No Limited Opening Hardware, No Sash Lift, No Integrated
Paint Interior Performance Information: U-Factor 0.28, SHGC 0.28, VLT 0.53, CPD PEL-N-234-01141-00001, Performance Class CW, PG 45, Calculated Positive DP Rating 45, Calculated Negative DP Rating 45, Year Rated 08 11, Clear Opening Width 16.125, Clear Opening Height 29.812, Clear Opening Area 3.338323, Egress Does not meet typical United States egress, but may comply with local code requirements Grille: No Grille, Wrapping Information: 6" Installation Clips, Branch Supplied, No Exterior Trim, 4 3/16", 4 3/8", Factory Applied, User Defined Rough Opening Clearance, 1", 3/8", 3/8", 7/8", Perimeter Length = 176". *** * CUSTOM WDW - Interior/Exterior Custom Paint Qty 1 Window Per Unit *** * 2 PC Cedar Subsill 178 - 1-7/8 2-Piece Cedar Subsill Qty 2 & sill nose applied	Exterior Color / Finish: Primed, Primed Woo	od	Sensor
PEL-N-234-01141-00001, Performance Class CW, PG 45, Calculated Positive DP Rating 45, Calculated Negative DP Rating 45, Year Rated 08 11, Clear Opening Width 16.125, Clear Opening Height 29.812, Clear Opening Area 3.338323, Egress Does not meet typical United States egress, but may comply with local code requirements Grille: No Grille, Wrapping Information: 6" Installation Clips, Branch Supplied, No Exterior Trim, 4 3/16", 4 3/8", Factory Applied, User Defined Rough Opening Clearance, 1", 3/8", 3/8", 7/8", Perimeter Length = 176". *** * CUSTOM WDW - Interior/Exterior Custom Paint Qty 1 Window Per Unit *** * 2 PC Cedar Subsill 178 - 1-7/8 2-Piece Cedar Subsill Qty 2 & sill nose applied	Interior Color / Finish: Prefinishe Paint Interior	ed White	Screen: Half Screen, Standard EnduraClad, Black, Standard, InView™
Positive DP Rating 45, Calculated Negative DP Rating 45, Year Rated 08 11, Clear Opening Width 16.125, Clear Opening Height 29.812, Clear Opening Area 3.338323, Egress Does not meet typical United States egress, but may comply with local code requirements Grille: No Grille, Wrapping Information: 6" Installation Clips, Branch Supplied, No Exterior Trim, 4 3/16", 4 3/8", Factory Applied, User Defined Rough Opening Clearance, 1", 3/8", 3/8", 7/8", Perimeter Length = 176". *** * CUSTOM WDW - Interior/Exterior Custom Paint Qty 1 Window Per Unit ** * 2 PC Cedar Subsill 178 - 1-7/8 2-Piece Cedar Subsill Qty 2			Performance Information: U-Factor 0.28, SHGC 0.28, VLT 0.53, CPD
Clear Opening Width 16.125, Clear Opening Height 29.812, Clear Opening Area 3.338323, Egress Does not meet typical United States egress, but may comply with local code requirements Grille: No Grille, Wrapping Information: 6" Installation Clips, Branch Supplied, No Exterior Trim, 4 3/16", 4 3/8", Factory Applied, User Defined Rough Opening Clearance, 1", 3/8", 3/8", 7/8", Perimeter Length = 176". *** * CUSTOM WDW - Interior/Exterior Custom Paint Qty 1 Window Per Unit *** * 2 PC Cedar Subsill 178 - 1-7/8 2-Piece Cedar Subsill Qty 2 & sill nose applied			PEL-N-234-01141-00001, Performance Class CW, PG 45, Calculated
Clear Opening Area 3.338323, Egress Does not meet typical United States egress, but may comply with local code requirements Grille: No Grille, Wrapping Information: 6" Installation Clips, Branch Supplied, No Exterior Trim, 4 3/16", 4 3/8", Factory Applied, User Defined Rough Opening Clearance, 1", 3/8", 3/8", 7/8", Perimeter Length = 176". *** * CUSTOM WDW - Interior/Exterior Custom Paint Qty 1 Window Per Unit *** * 2 PC Cedar Subsill 178 - 1-7/8 2-Piece Cedar Subsill Qty 2 & sill nose applied			Positive DP Rating 45, Calculated Negative DP Rating 45, Year Rated 08 11,
Wrapping Information: 6" Installation Clips, Branch Supplied, No Exterior Trim, 4 3/16", 4 3/8", Factory Applied, User Defined Rough Opening Clearance, 1", 3/8", 3/8", 7/8", Perimeter Length = 176". ** * CUSTOM WDW - Interior/Exterior Custom Paint Qty 1 Window Per Unit ** * 2 PC Cedar Subsill 178 - 1-7/8 2-Piece Cedar Subsill Qty 2 & sill nose applied			Clear Opening Area 3.338323, Egress Does not meet typical United States egress, but may comply with local code
Window Per Unit * * * 2 PC Cedar Subsill 178 - 1-7/8 2-Piece Cedar Subsill Qty 2 & sill nose applied			Wrapping Information: 6" Installation Clips, Branch Supplied, No Exterior Trim, 4 3/16", 4 3/8", Factory Applied, User Defined Rough Opening Clearance, 1", 3/8", 3/8", 7/8",
& sill nose applied		*	•
tside View Line # Quote Qty PO Qty Description		*	2 FC Cedal Subsili 176 - 1-7/6 2-Flece Cedal Subsili Qty 2
	tside View Line #	Quote Qty	PO Qty Description



35 1 1 Pella® Reserve, Traditional, Double Hung, 19.5 X 68.5 Location: Unit 2 -Lower-Bed 1: Traditional, Non-Standard SizeNon-Standard Size Rough Opening: **Double Hung**, 20.25" X 70.375" Equal Frame Size: 19.5" X 68.5" Frame Size: 19 1/2 X 68 1/2 Final Wall Depth: General Information: Standard, Luxury, Wood, Pine, 4 Frame Perimeter (inches): 176 3/8", 4 3/16" Assembly Type: Branch Exterior Color / Finish: Primed, Primed Wood Finished Last Revision Date: Interior Color / Finish: Prefinished White Paint Interior **Sash / Panel:** Putty Glaze, Ogee, Standard, No Sash Lugs **Glass:** Insulated Dual Low-E Advanced Low-E Insulating Glass Argon Non High Altitude Hardware Options: Spoon-Style Lock, Matte Black, No Window Opening Control Device, No Limited Opening Hardware, No Sash Lift, No Integrated Sensor **Screen:** Half Screen, Standard EnduraClad, Black, Standard, InView™ Performance Information: U-Factor 0.28, SHGC 0.28, VLT 0.53, CPD PEL-N-234-01141-00001, Performance Class CW, PG 45, Calculated Positive DP Rating 45, Calculated Negative DP Rating 45, Year Rated 08 11, Clear Opening Width 16.125, Clear Opening Height 29.812, Clear Opening Area 3.338323, Egress Does not meet typical United States egress, but may comply with local code requirements Grille: No Grille. Wrapping Information: 6" Installation Clips, Branch Supplied, No Exterior Trim, 4 3/16", 4 3/8", Factory Applied,

Printed on	12/29/2023
------------	------------

Office Order Copy

Customer: Hediger Homes


Quote Description: Pella Reserve - Wood Exterior

Order Number: 185EB2527

User Defined Rough Opening Clearance, 1", 3/8", 3/8", 7/8", Perimeter Length = 176".

* * 2 PC Cedar Subsill 178 - 1-7/8 2-Piece Cedar Subsill
 Qty 2 & sill nose applied
 * * CUSTOM WDW - Interior/Exterior Custom Paint Qty 1

Window Per Unit



45 1 1

Location: Unit 2 -Lower-Closet Rough Opening: 29" X 70.375" Frame Size: 28.25" X 68.5" Final Wall Depth:

Frame Perimeter (inches): 194 Assembly Type: Branch Finished Last Revision Date:

Office Order Copy

omer: Hediger Ho	omes			Quote Description: Pella Reserve - Wood Exterior	Order Number: 185EB2
Outside View	Line #	Quote Qty	PO Qty	Description	
	1	1		Pella® Reserve, Traditional, Double Hung, 35.5 X 68.5	
	Location: Rough Op 36 Frame Siz Final Wall Frame Pe 208 Asser	Unit 2 -Lower-F cening: 3.25" X 70.375" ze: 35.5" X 68.8	5" s): anch	1: Traditional, Non-Standard SizeNon-Standard Size De Equal Frame Size: 35 1/2 X 68 1/2 General Information: Standard, Luxury, Wood, Pine, 4 3/8", Exterior Color / Finish: Primed, Primed Wood Interior Color / Finish: Prefinished White Paint Interior Sash / Panel: Putty Glaze, Ogee, Standard, No Sash Lugs Glass: Insulated Dual Low-E Advanced Low-E Insulating Glass Argon Non High Altitude Hardware Options: Spoon-Style Lock, Matte Black, No Winde Control Device, No Limited Opening Hardware, No Sash Lift, No Integrated Sensor Screen: Half Screen, Standard EnduraClad, Black, Standard, In Performance Information: U-Factor 0.29, SHGC 0.25, VLT 0 PEL-N-234-01143-00001, Performance Class CW, PG 45, Calculate Positive DP Rating 45, Calculated Negative DP Rating 45, Year Ra Clear Opening Width 32.125, Clear Opening Height 29.812, Clear Area 6.650767, Egress Meets Typical 5.7 sqft (E) (United States O Grille: ILT, No Custom Grille, 7/8", Traditional (2W1H / 2W1H), Ogee	4 3/16" ow Opening View™ .47, CPD ted ated 08 11, ar Opening Only)
				Supplied, No Exterior Trim, 4 3/16", 4 3/8", Factory Applied,	
				User Defined Rough Opening Clearance, 1", 3/8", 3/8", 7/8", Perimeter Length = 208".	
			* *	CUSTOM WDW - Interior/Exterior Custom Paint Qty 1 Window Per Unit	
			* *	PC Cedar Subsill 178 - 1-7/8 2-Piece Cedar Subsill Qty 2 & sill nose applied	
Outside View	Line #	Quote Qty	PO Qty	Description	
ed on 12/29/2023					

30 21

Customer: Hediger Homes Pella® Reserve, Traditional, Double Hung, 28.25 X 68.5

> 1: Traditional, Non-Standard SizeNon-Standard Size Double Hung, Equal Frame Size: 28 1/4 X 68 1/2

General Information: Standard, Luxury, Wood, Pine, 4 3/8", 4 3/16"

Exterior Color / Finish: Primed, Primed Wood Interior Color / Finish: Prefinished White Paint Interior Quote Description: Pella Reserve - Wood Exterior Sash / Panel: Putty Glaze, Ogee, Standard, No Sash Lugs Order Number: 185EB2527

Glass: Insulated Dual Low-E Advanced Low-E Insulating Glass Argon Non

High Altitude

Hardware Options: Spoon-Style Lock, Matte Black, No Window Opening

Control Device, No Limited Opening Hardware, No Sash Lift, No Integrated

Sensor

Screen: Half Screen, Standard EnduraClad, Black, Standard, InView™

Performance Information: U-Factor 0.29, SHGC 0.25, VLT 0.47, CPD

PEL-N-234-01143-00001, Performance Class CW, PG 45, Calculated

Positive DP Rating 45, Calculated Negative DP Rating 45, Year Rated 08 | 11,

Clear Opening Width 24.875, Clear Opening Height 29.812, Clear Opening

Area 5.149816, Egress Meets Typical for ground floor 5.0 sqft (E1) (United

States Only)

Grille: ILT, No Custom Grille, 7/8", Traditional (2W1H / 2W1H), Putty Glaze,

Ogee

Wrapping Information: 6" Installation Clips, Branch Supplied, No Exterior Trim, 4 3/16", 4 3/8", Factory Applied, User Defined Rough Opening Clearance, 1", 3/8", 3/8", 7/8", Perimeter Length = 194".

** * CUSTOM WDW - Interior/Exterior Custom Paint Qty 1 Window Per Unit

** * 2 PC Cedar Subsill 178 - 1-7/8 2-Piece Cedar Subsill Qty 3 & sill nose applied

Customer: Hediger Homes

Quote Description: Pella Reserve - Wood Exterior

Order Number: 185EB2527

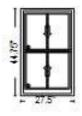
Outside View	Line #	Quote	Qty PO Qty	Description
Outside View	50 Location:Unit Rough Openi 28.25' Frame Size: 2 Final Wall De Frame Perime Assembly Tyj	1 1 -Upper ng: ' X 66.375" 27.5" X 64.5" pth: eter (inches): 1	1 Pella® Reserve 1: Traditional, Double Hung, Equal Frame Size: 2 Frame Size: 2 General Infor 3/8", 4 3/16" : Exterior Color 3/8", 4 3/16" : Exterior Color Sash / Panel: Glass: Insulate Screen: Half S InView™ Performance VLT 0.47, CPD PEL-N-234-0114 Calculated Positive DP Rati Rated 08 11, Clear Opening V Clear Opening P	, Traditional, Double Hung, 27.5 X 64.5 Non-Standard SizeNon-Standard Size 7 1/2 X 64 1/2 mation: Standard, Luxury, Wood, Pine, 4 r / Finish: Primed, Primed Wood / Finish: Prefinished White Paint Interior Putty Glaze, Ogee, Standard, No Sash Lugs ed Dual Low-E Advanced Low-E Insulating High Altitude tions: Spoon-Style Lock, Matte Black, No g No Limited Opening Hardware, No Sash Lift,

Grille: ILT, No Custom Grille, 7/8", Traditional (2W1H / 2W1H), Putty Glaze, Ogee **Wrapping Information:** 6" Installation Clips, Branch

Supplied, No Exterior Trim, 4 3/16", 4 3/8", Factory Applied, User Defined Rough Opening Clearance, 1", 3/8", 3/8", 7/8", Perimeter Length = 184".

 * * * 2 PC Cedar Subsill 178 - 1-7/8 2-Piece Cedar Subsill Qty 3 & sill nose applied
 * * * CUSTOM WDW - Interior/Exterior Custom Paint Qty 1

Window Per Unit



Location: Unit 1 -Lower Rough Opening:

1 1

28.25" X 46.625" Frame Size: 27.5" X 44.75" Final Wall Depth:

Frame Perimeter (inches): 145 Assembly Type: Branch Finished Last Revision Date:

60

Office Order Copy

Customer: Hediger Ho Outside View	bmes Line #	Quote Qty	PO Qty	Quote Description: Pella Reserve - Wood Exterior Order Number: 185EB252 Description
		-		
	Rough Op 28 Frame Siz Final Wall Frame Pe 184 Asser	3.25" X 66.375" ze: 27.5" X 64.5	5" s): anch	Pella® Reserve, Traditional, Double Hung, 27.5 X 64.5 1: Traditional, Non-Standard SizeNon-Standard Size Double Hung, Equal Frame Size: 27 1/2 X 64 1/2 General Information: Standard, Luxury, Wood, Pine, 4 3/8", 4 3/16" Exterior Color / Finish: Primed, Primed Wood Interior Color / Finish: Prefinished White Paint Interior Sash / Panel: Putty Glaze, Ogee, Standard, No Sash Lugs Glass: Insulated Dual Low-E Advanced Low-E Insulating Glass Argon Non High Altitude Hardware Options: Spoon-Style Lock, Matte Black, No Window Opening Control Device, No Limited Opening Hardware, No Sash Lift, No Integrated Sensor Screen:: Half Screen, Standard EnduraClad, Black, Standard, InView™ Performance Information: U-Factor 0.29, SHGC 0.25, VLT 0.47, CPD PEL-N-234-01143-00001, Performance Class CW, PG 45, Calculated Positive DP Rating 45, Calculated Negative DP Rating 45, Year Rated 08 11, Clear Opening Width 24.125, Clear Opening Height 27.812, Clear Opening Area 4.659476, Egress Does not meet typical United States egress, but may comply with local code requirements Grille: ILT, No Custom Grille, 7/8", Traditional (2W1H / 2W1H), Putty Glaze, Ogee Wrapping Information: 6" Installation Clips, Branch Supplied, No Exterior Trim, 4 3/16",
Outside View	Line #	Quote Qty	PO Qty	Description

Customer: Hediger Homes Pella® Reserve, Traditional, Double Hung, 27.5 X 44.75

1: Traditional, Non-Standard SizeNon-Standard Size Double Hung, Equal Frame Size: 27 1/2 X 44 3/4

General Information: Standard, Luxury, Wood, Pine, 4 3/8", 4 3/16"

Exterior Color / Finish: Primed, Primed Wood Interior Color / Finish: Prefinished White Paint Interior

Sash / Panel: Putty Glaze, Ogee, Standard, No Sash Lugs

Glass: Insulated Dual Tempered Low-E Advanced Low-E Insulating Glass

Argon Non High Altitude

Hardware Options: Spoon-Style Lock, Matte Black, No Window Opening

Control Device, No Limited Opening Hardware, No Sash Lift, No Integrated

Sensor

Screen: Half Screen, Standard EnduraClad, Black, Standard, InView™

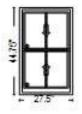
Performance Information: U-Factor 0.29, SHGC 0.25, VLT 0.47, CPD

PEL-N-234-01147-00001, Performance Class CW, PG 45, Calculated

Positive DP Rating 45, Calculated Negative DP Rating 45, Year Rated 08 | 11,

Clear Opening Width 24.125, Clear Opening Height 17.937, Clear Opening Area 3.00507, Egress Does not meet typical United States egress, but may comply with local code requirements

Grille: ILT, No Custom Grille, 7/8", Traditional (2W1H / 2W1H),



Putty Glaze,

Ogee

Wrapping Information: 6" Installation Clips, Branch Supplied, No Exterior Trim, 4 3/16", 4 3/8", Factory Applied, User Defined Rough Opening Clearance, 1", 3/8", 3/8", 7/8", Perimeter Length = 145".

- * * * CUSTOM WDW Interior/Exterior Custom Paint Qty 1 Window Per Unit
- * * * 2 PC Cedar Subsill 178 1-7/8 2-Piece Cedar Subsill Qty 3 & sill nose applied

utside View	Line #	Quote Qty	PO Qty	Description

1	1 Pella® Reserve, Tradit	ional, Double Hung, 27.5 X 44.75
n:Unit 1 - Lower Opening: 28.25" X 46.625" ize: 27.5" X 44.75" Ill Depth: erimeter (inches): 14	Double Hung, Equal Frame Size: 27 1/2 X General Informatior	atandard SizeNon-Standard Size 44 3/4 I: Standard, Luxury, Wood, Pine, 4
ly Type: Branch Last Revision Date:	3/8", 4 3/16" Exterior Color / Fini	sh: Primed, Primed Wood
Printed on 12/	29/2023	Office Order Copy Page 28

of

Interior Color / Finish: Prefinished White Paint Interior Sash / Panel: Putty Glaze, Ogee, Standard, No Sash Lugs Glass: Insulated Dual Tempered Low-E Advanced Low-E Insulating Glass Argon Non High Altitude Hardware Options: Spoon-Style Lock, Matte Black, No Window Opening Control Device, No Limited Opening Hardware, No Sash Lift, No Integrated Sensor Screen: Half Screen, Standard EnduraClad, Black, Standard, InView™ Performance Information: U-Factor 0.29, SHGC 0.25, VLT 0.47, CPD PEL-N-234-01147-00001, Performance Class CW, PG 45, Calculated Positive DP Rating 45, Calculated Negative DP Rating 45, Year Rated 08|11, Clear Opening Width 24.125, Clear Opening Height 17.937, Clear Opening Area 3.00507, Egress Does not meet typical United States egress, but may comply with local code requirements Grille: ILT, No Custom Grille, 7/8", Traditional (2W1H / 2W1H), Putty Glaze, Ogee Wrapping Information: 6" Installation Clips, Branch Supplied, No Exterior Trim, 4 3/16", 4 3/8", Factory Applied, User Defined Rough Opening Clearance, 1", 3/8", 3/8", 7/8", Perimeter Length = 145". * * * CUSTOM WDW - Interior/Exterior Custom Paint Qtv 1 **Window Per Unit** * * * 2 PC Cedar Subsill 178 - 1-7/8 2-Piece Cedar SubsillQty 3

& sill nose applied

utside View Line # Quote Qty PO Qty

Description

	70	0	4	01HQ0000 - Pella 6" Installation Clip
	Location:	None Assigned		
	Rough Opening:			1: Pella Parts Catalog
	10	" X 10.5"		Pella Parts Selector: Installation Accessories, Double Hung, Installation
	Frame Siz	e: 1" X 1"		Clips / Covers, Pella Reserve, Unhanded, 01HQ0000, 6" Installation
	Final Wall Depth: Frame Perimeter (inches): Assembly Type: Pella Assembled Last Revision Date:			Clip, 01HQ0000,
			-	
utside View	Line #	Quote Qty	PO Qty	Description
	75	0	2	00NL0000 - Pella 6" Installation Clip, qty 100
	Location:None Assigned			
	Rough Opening:			1: Pella Parts Catalog - Templates Search
	Pella Par			arts Selector: Part Number, 00NL0000, 6" Installation Clip, qty 100,
	Frame Size: 0" X 0"			00NL0000,
	Final Wall Depth: Frame Perimeter (inches):			
	Assembly Type: Pella Assembled			
	Assembly	' Type: Pella As	sembled	